

7.7 - Discipline Removals for Students with Disabilities - Count

Academic Year:2017-2018LEA:Riverside UnifiedUser ID:jcdavis.3367215

 View:
 Snapshot
 School Type:
 ALL
 Created Date:
 8/23/2018 10:36:48 AM

 School:
 ALL
 Print Date:
 9/6/2018 9:07:34 AM

						to Out of School pensions	Removal due to In School Suspensions		Removal c	lue to Expulsions	
School Code	School Name	Disability Category	Total # Student Removals	Total # of Students Removed from Regular Instructional Setting	# of Students That Were Removed (Unduplicated 100)	Removed to an Interim Alternative	# of Students That Were Removed (Unduplicate d 110)	# of Students Removed to an Interim Alternative Setting (Unduplicated 110)	# of Students that were Removed (Unduplicated 200)	# of Students Removed to an Interim Alternative Setting (Unduplicated 200)	# of Students Committing Offenses with No Suspension or Expulsion (Unduplicated 300)
	All Selected Schools	Total	732	425	383	0	62	0	23	0	1146
		210-Intellectual Disability (ID)	25	12	12	0	0	0	0	0	38
		220-Hard of hearing (HH)	1	1	1	0	0	0	0	0	5
		240-Speech or language impairment (SLI)	33	24	22	0	4	0	0	0	141
		250-Visual impairment (VI)	0	0	0	0	0	0	0	0	1
		260-Emotional disturbance (ED)	77	41	41	0	3	0	2	0	55
		280-Other health impairment (OHI)	235	119	111	0	18	0	5	0	254
		290-Specific learning disability (SLD)	311	194	165	0	32	0	16	0	560
		310-Multiple disabilities (MD)	4	2	2	0	0	0	0	0	3
		320-Autism (AUT)	45	31	29	0	4	0	0	0	86
		330-Traumatic brain injury (TBI)	1	1	0	0	1	0	0	0	3
3336955	Abraham Lincoln Continuation	Total	6	5	5	0	0	0	0	0	1
		260-Emotional disturbance (ED)	0	0	0	0	0	0	0	0	1

This report is confidential and use is restricted to authorized individuals.

	DADC										
alifornia Longitud	LPADS frail Pupil Achievement Data System			7.7 - D	iscipline Rem	ovals for Stude	ents with Disab	ilities - Count			
		280-Other health impairment (OHI)	3	2	2	0	0	0	0	0	0
		290-Specific learning disability (SLD)	3	3	3	0	0	0	0	0	0
032528	Adams Elementary	Total	1	1	1	0	0	0	0	0	10
		240-Speech or language impairment (SLI)	1	1	1	0	0	0	0	0	6
		280-Other health impairment (OHI)	0	0	0	0	0	0	0	0	2
		290-Specific learning disability (SLD)	0	0	0	0	0	0	0	0	2
6032536	Alcott Elementary	Total	6	5	3	0	2	0	0	0	13
		240-Speech or language impairment (SLI)	1	1	0	0	1	0	0	0	3
		260-Emotional disturbance (ED)	1	1	1	0	0	0	0	0	2
		280-Other health impairment (OHI)	2	1	1	0	0	0	0	0	2
		290-Specific learning disability (SLD)	1	1	1	0	0	0	0	0	1
		320-Autism (AUT)	1	1	0	0	1	0	0	0	5
112668	Amelia Earhart Middle	Total	3	3	1	0	1	0	1	0	14
		240-Speech or language impairment (SLI)	0	0	0	0	0	0	0	0	1
		280-Other health impairment (OHI)	2	2	1	0	1	0	0	0	6
		290-Specific learning disability (SLD)	1	1	0	0	0	0	1	0	6
		320-Autism (AUT)	0	0	0	0	0	0	0	0	1
3330024	Arlington High	Total	45	31	30	0	0	0	2	0	81

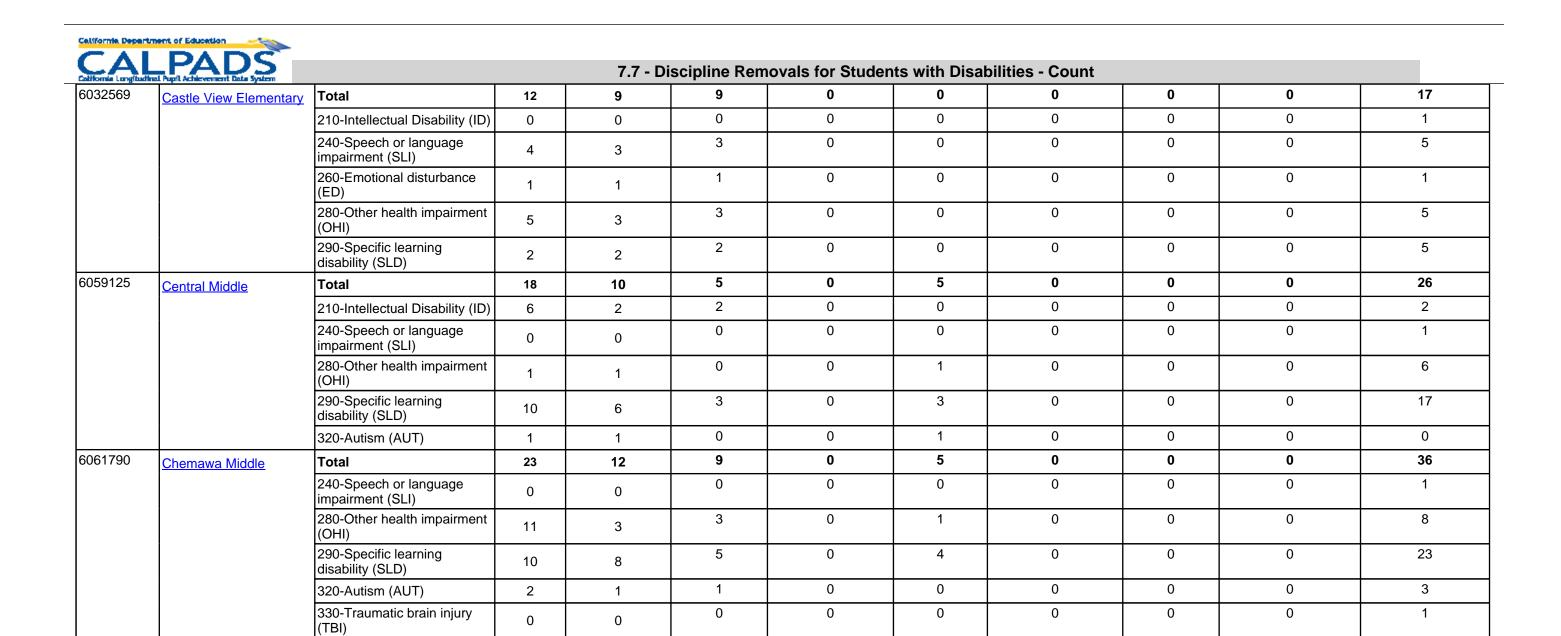
California Department of Education

This report is confidential and use is restricted to authorized individuals.

_

California Depart	ment of Education										
CA	PADS			7.7 - Di	scipline Rem	ovals for Stude	ents with Disab	ilities - Count			
	Topin Park Valley Control of the Con	210-Intellectual Disability (ID)	2	1	1	0	0	0	0	0	2
		220-Hard of hearing (HH)	0	0	0	0	0	0	0	0	1
		240-Speech or language impairment (SLI)	1	1	1	0	0	0	0	0	1
		260-Emotional disturbance (ED)	11	6	6	0	0	0	0	0	11
		280-Other health impairment (OHI)	7	5	5	0	0	0	0	0	14
		290-Specific learning disability (SLD)	23	17	16	0	0	0	2	0	49
		320-Autism (AUT)	1	1	1	0	0	0	0	0	3
6109011	Benjamin Franklin Elementary	Total	0	0	0	0	0	0	0	0	4
		240-Speech or language impairment (SLI)	0	0	0	0	0	0	0	0 0	1
		280-Other health impairment (OHI)	0	0	0	0	0	0	0	0	1
		290-Specific learning disability (SLD)	0	0	0	0	0	0	0	0	1
		320-Autism (AUT)	0	0	0	0	0	0	0	0	1
6032544	Bryant Elementary	Total	7	6	6	0	0	0	0	0	8
		240-Speech or language impairment (SLI)	2	2	2	0	0	0	0	0	3
		260-Emotional disturbance (ED)	1	1	1	0	0	0	0	0	1
		280-Other health impairment (OHI)	3	2	2	0	0	0	0	0	2
		290-Specific learning disability (SLD)	1	1	1	0	0	0	0		1
		320-Autism (AUT)	0	0	0	0	0	0	0	0	1

-



0

1

0

0

0

5

6032577

Total

Emerson Elementary

9

7

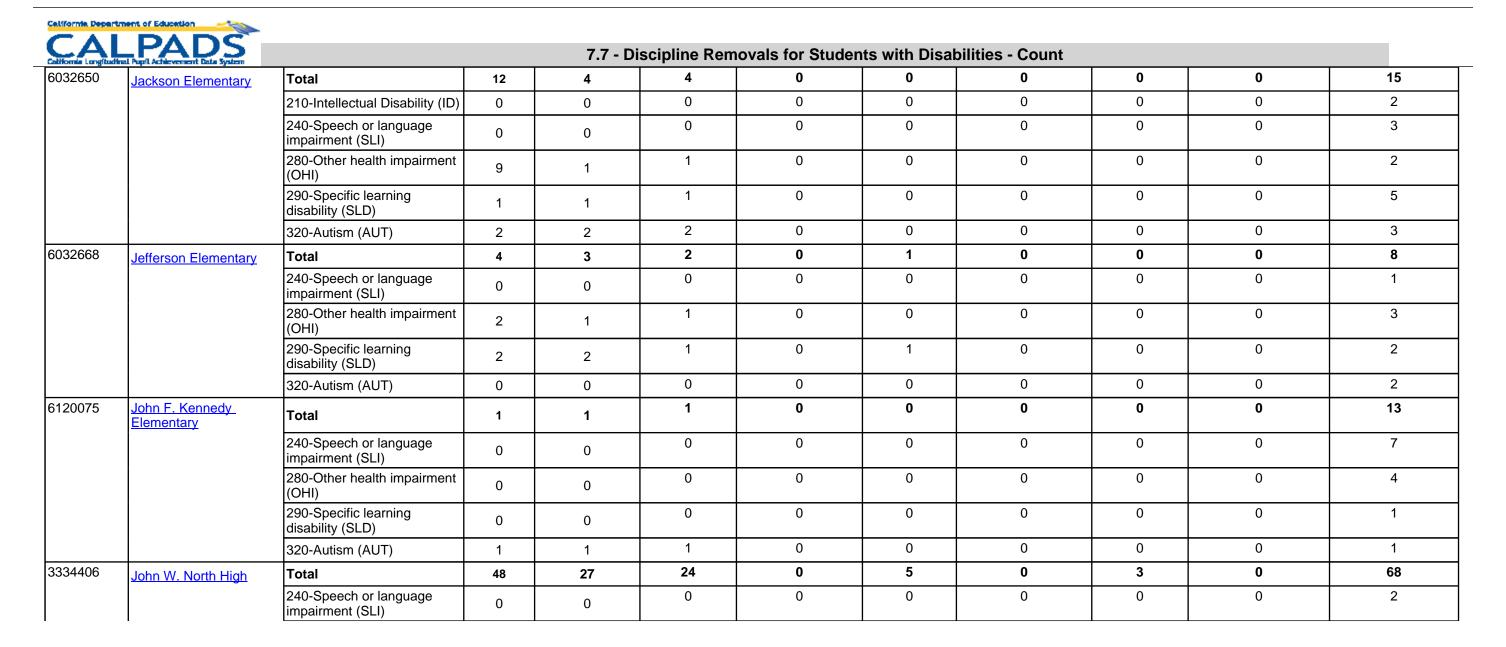
_

California Depar	rtment of Education										
California Longifus	LPADS			7.7 - Di	iscipline Rem	novals for Stude	nts with Disal	bilities - Count			
		240-Speech or language impairment (SLI)	1	1	1	0	0	0	0	0	0
		280-Other health impairment (OHI)	6	5	5	0	1	0	0	0	4
		290-Specific learning disability (SLD)	2	1	1	0	0	0	0	0	1
0119180	Frank Augustus Miller Middle	Total	19	11	11	0	1	0	0	0	41
		210-Intellectual Disability (ID)	0	0	0	0	0	0	0	0	2
		280-Other health impairment (OHI)	6	5	5	0	0	0	0	0	12
		290-Specific learning disability (SLD)	12	5	5	0	1	0	0	0	22
		310-Multiple disabilities (MD)	0	0	0	0	0	0	0	0	1
		320-Autism (AUT)	1	1	1	0	0	0	0	0	4
6032585	Fremont Elementary	Total	7	2	2	0	0	0	0	0	26
		210-Intellectual Disability (ID)	0	0	0	0	0	0	0	0	2
		240-Speech or language impairment (SLI)	0	0	0	0	0	0	0	0	7
		280-Other health impairment (OHI)	5	1	1	0	0	0	0	0	6
		290-Specific learning disability (SLD)	0	0	0	0	0	0	0	0	8
		320-Autism (AUT)	2	1	1	0	0	0	0	0	3
6032601	Harrison Elementary	Total	49	17	16	0	3	0	0	0	34
		240-Speech or language impairment (SLI)	0	0	0	0	0	0	0	0	3
		260-Emotional disturbance (ED)	23	9	9	0	1	0	0	0	13

-

	tment of Education										
CA California Landiflud	LPADS T			7.7 - D	iscipline Remo	ovals for Stude	ents with Disab	ilities - Count			
		280-Other health impairment (OHI)	19	4	4	0	1	0	0	0	8
		290-Specific learning disability (SLD)	1	1	1	0	0	0	0	0	6
		320-Autism (AUT)	5	2	2	0	0	0	0	0	3
		330-Traumatic brain injury (TBI)	1	1	0	0	1	0	0	0	1
6032619	Hawthorne Elementary	Total	8	5	5	0	1	0	0	0	14
		240-Speech or language impairment (SLI)	5	3	3	0	0	0	0	0	6
		280-Other health impairment (OHI)	2	1	1	0	1	0	0	0	5
		290-Specific learning disability (SLD)	1	1	1	0	0	0	0	0	2
		320-Autism (AUT)	0	0	0	0	0	0	0	0	1
6032627	Highgrove Elementary	Total	24	12	9	0	6	0	0	0	9
		240-Speech or language impairment (SLI)	0	0	0	0	0	0	0	0	1
		260-Emotional disturbance (ED)	7	2	2	0	1	0	0	0	1
		280-Other health impairment (OHI)	9	5	5	0	2	0	0	0	4
		290-Specific learning disability (SLD)	8	5	2	0	3	0	0	0	3
6032635	Highland Elementary	Total	13	9	8	0	1	0	0	0	12
		260-Emotional disturbance (ED)	0	0	0	0	0	0	0	0	1
		280-Other health impairment (OHI)	5	4	4	0	0	0	0	0	7
		290-Specific learning disability (SLD)	8	5	4	0	1	0	0	0	4

_



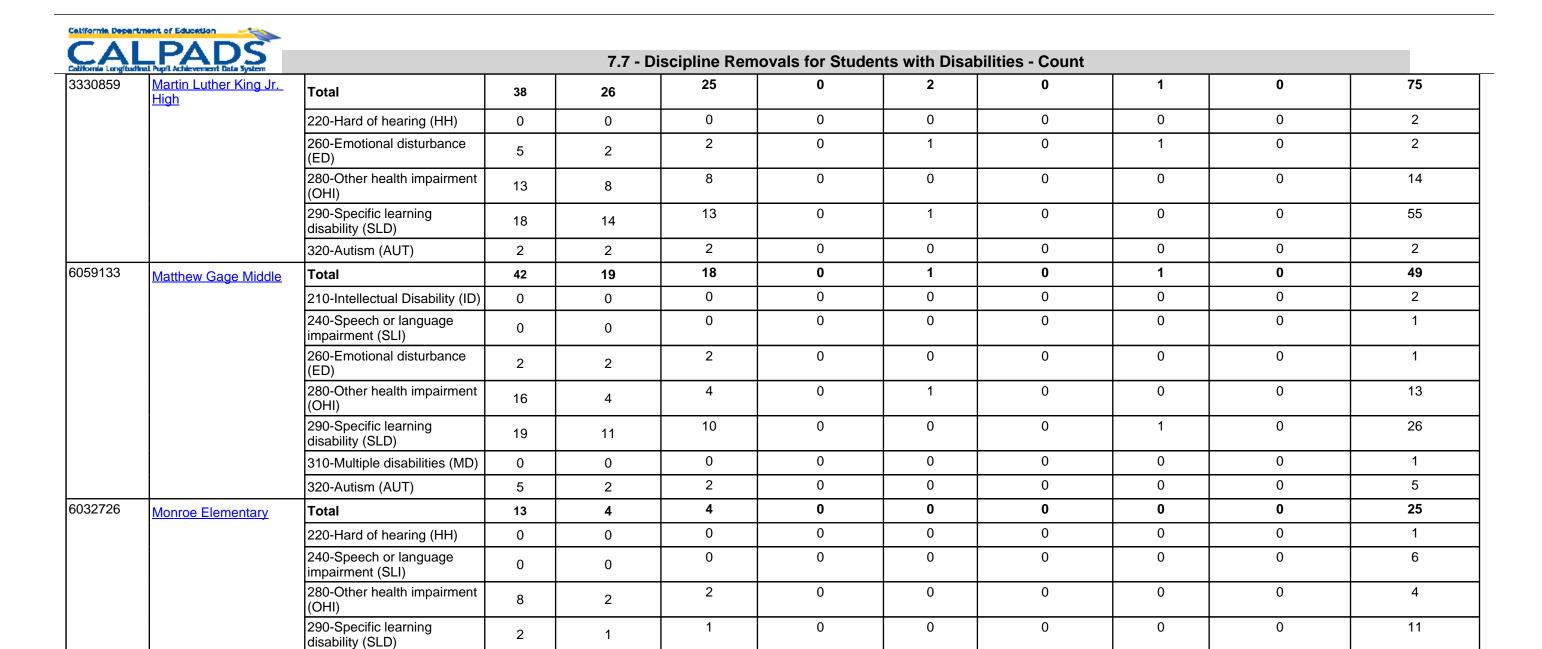
-

	nent of Education										
California Longitudin	PADS T			7.7 - D	iscipline Rem	ovals for Stude	ents with Disab	ilities - Count			
		260-Emotional disturbance (ED)	4	3	3	0	0	0	0	0	5
		280-Other health impairment (OHI)	6	4	3	0	1	0	1	0	11
		290-Specific learning disability (SLD)	34	18	16	0	4	0	2	0	47
		310-Multiple disabilities (MD)	3	1	1	0	0	0	0	0	0
		320-Autism (AUT)	1	1	1	0	0	0	0	0	3
0100545	<u>Lake Mathews</u> <u>Elementary</u>	Total	3	3	2	0	1	0	0	0	15
		240-Speech or language impairment (SLI)	0	0	0	0	0	0	0	0	2
	2: (E	260-Emotional disturbance (ED)	1	1	1	0	0	0	0	0	1
		280-Other health impairment (OHI)	1	1	0	0	1	0	0	0	2
		290-Specific learning disability (SLD)	0	0	0	0	0	0	0	0	6
		320-Autism (AUT)	1	1	1	0	0	0	0	0	4
6032684	Liberty Elementary	Total	9	7	7	0	0	0	0	0	48
		240-Speech or language impairment (SLI)	1	1	1	0	0	0	0	0	9
		280-Other health impairment (OHI)	3	3	3	0	0	0	0	0	3
		290-Specific learning disability (SLD)	2	2	2	0	0	0	0	0	30
		320-Autism (AUT)	3	1	1	0	0	0	0	0	6
6032692	Longfellow Elementary	Total	9	6	6	0	0	0	0	0	22
		240-Speech or language impairment (SLI)	2	1	1	0	0	0	0	0	8

-

California Depart	ment of Education										
CAL California Longitudi	PADS T			7.7 - Di	iscipline Rem	ovals for Stude	ents with Disab	oilities - Count			
_		260-Emotional disturbance (ED)	1	1	1	0	0	0	0	0	1
		280-Other health impairment (OHI)	0	0	0	0	0	0	0	0	1
		290-Specific learning disability (SLD)	6	4	4	0	0	0	0	0	10
		320-Autism (AUT)	0	0	0	0	0	0	0	0	2
6032700	Madison Elementary	Total	16	6	6	0	1	0	0	0	11
		240-Speech or language impairment (SLI)	0	0	0	0	0	0	0	0	4
		280-Other health impairment (OHI)	8	4	4	0	1	0	0	0	3
		290-Specific learning disability (SLD)	8	2	2	0	0	0	0	0	4
6032718	Magnolia Elementary	Total	9	5	5	0	0	0	0	0	6
		240-Speech or language impairment (SLI)	0	0	0	0	0	0	0	0	2
		280-Other health impairment (OHI)	8	4	4	0	0	0	0	0	3
		320-Autism (AUT)	1	1	1	0	0	0	0	0	1
0111252	Mark Twain Elementary	Total	16	7	6	0	2	0	0	0	27
		210-Intellectual Disability (ID)	5	3	3	0	0	0	0	0	2
		240-Speech or language impairment (SLI)	1	1	0	0	1	0	0	0	4
		280-Other health impairment (OHI)	7	2	2	0	0	0	0	0	10
		290-Specific learning disability (SLD)	3	1	1	0	1	0	0	0	8
		320-Autism (AUT)	0	0	0	0	0	0	0	0	3

-



_



7.7 - Discipline Removals for Students with Disabilities - Count

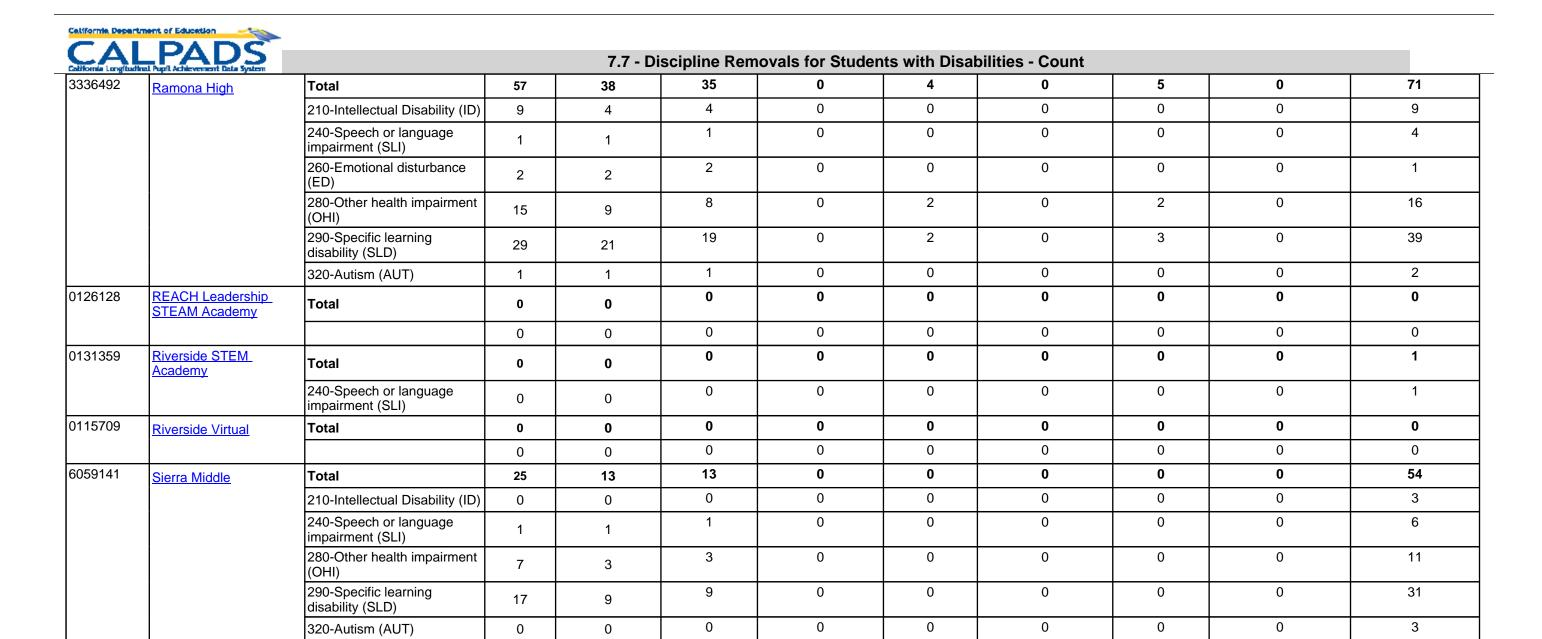
California Longitudi	nal Pupil Achievement Data System			7.7 - DI	scipillie iteli	iovais for Studen	its with Disai	onities - Count			
		320-Autism (AUT)	3	1	1	0	0	0	0	0	3
6032734	Mountain View Elementary	Total	4	2	2	0	0	0	0	0	19
		210-Intellectual Disability (ID)	0	0	0	0	0	0	0	0	1
		240-Speech or language impairment (SLI)	1	1	1	0	0	0	0	0	4
		260-Emotional disturbance (ED)	0	0	0	0	0	0	0	0	1
		280-Other health impairment (OHI)	3	1	1	0	0	0	0	0	6
		290-Specific learning disability (SLD)	0	0	0	0	0	0	0	0	6
		320-Autism (AUT)	0	0	0	0	0	0	0	0	1
3330511	Opportunity Program	Total	11	8	4	0	1	0	5	0	14
		260-Emotional disturbance (ED)	0	0	0	0	0	0	0	0	1
		280-Other health impairment (OHI)	4	4	2	0	0	0	2	0	6
		290-Specific learning disability (SLD)	7	4	2	0	1	0	3	0	7
6032742	Pachappa Elementary	Total	3	2	1	0	2	0	0	0	7
		280-Other health impairment (OHI)	0	0	0	0	0	0	0	0	3
		290-Specific learning disability (SLD)	1	1	0	0	1	0	0	0	0
		320-Autism (AUT)	2	1	1	0	1	0	0	0	4
0114181	Patricia Beatty Elementary	Total	6	5	5	0	1	0	0	0	17
		210-Intellectual Disability (ID)	0	0	0	0	0	0	0	0	2
		220-Hard of hearing (HH)	1	1	1	0	0	0	0	0	1

This report is confidential and use is restricted to authorized individuals.

_

California Depart	rment of Education										
CA California Lundiflud	PADS I			7.7 - Di	iscipline Rem	ovals for Stude	nts with Disab	ilities - Count			
		240-Speech or language impairment (SLI)	2	1	1	0	1	0	0	0	4
		280-Other health impairment (OHI)	1	1	1	0	0	0	0	0	2
		290-Specific learning disability (SLD)	2	2	2	0	0	0	0	0	7
		320-Autism (AUT)	0	0	0	0	0	0	0	0	1
3336237	Polytechnic High	Total	62	36	30	0	9	0	3	0	84
		210-Intellectual Disability (ID)	3	2	2	0	0	0	0	0	4
		240-Speech or language impairment (SLI)	1	1	1	0	0	0	0	0	3
		260-Emotional disturbance (ED)	4	2	2	0	0	0	0	0	2
		280-Other health impairment (OHI)	15	9	8	0	3	0	0	0	20
		290-Specific learning disability (SLD)	35	18	13	0	6	0	3	0	48
		310-Multiple disabilities (MD)	1	1	1	0	0	0	0	0	1
		320-Autism (AUT)	3	3	3	0	0	0	0	0	5
		330-Traumatic brain injury (TBI)	0	0	0	0	0	0	0	0	1
3330677	Raincross High (Continuation)	Total	16	11	11	0	0	0	1	0	17
		250-Visual impairment (VI)	0	0	0	0	0	0	0	0	1
		260-Emotional disturbance (ED)	8	5	5	0	0	0	1	0	4
		280-Other health impairment (OHI)	5	3	3	0	0	0	0	0	5
		290-Specific learning disability (SLD)	3	3	3	0	0	0	0	0	7

-



-

alifomia Longitudi	PADS T			7.7 - D	iscipline Rem	ovals for Stude	nts with Disab	ilities - Count			
3330362	Summit View Independent Study	Total	0	0	0	0	0	0	0	0	1
		260-Emotional disturbance (ED)	0	0	0	0	0	0	0	0	1
032767	Sunshine Special Education	Total	1	1	1	0	0	0	0	0	0
		320-Autism (AUT)	1	1	1	0	0	0	0	0	0
6112676	Tomas Rivera Elementary	Total	6	4	4	0	0	0	0	0	5
		240-Speech or language impairment (SLI)	0	0	0	0	0	0	0	0	2
		280-Other health impairment (OHI)	0	0	0	0	0	0	0	0	1
		290-Specific learning disability (SLD)	4	2	2	0	0	0	0	0	2
		320-Autism (AUT)	2	2	2	0	0	0	0	0	0
059158	University Heights Middle	Total	41	26	24	0	6	0	1	0	42
		210-Intellectual Disability (ID)	0	0	0	0	0	0	0	0	2
		240-Speech or language impairment (SLI)	3	2	2	0	1	0	0	0	2
		260-Emotional disturbance (ED)	1	1	1	0	0	0	0	0	0
		280-Other health impairment (OHI)	5	4	4	0	1	0	0	0	8
		290-Specific learning disability (SLD)	30	18	16	0	3	0	1	0	28
		320-Autism (AUT)	2	1	1	0	1	0	0	0	2
032775	Victoria Elementary	Total	2	2	2	0	0	0	0	0	6
		240-Speech or language impairment (SLI)	0	0	0	0	0	0	0	0	1

_

	nent of Education										
California Lungifludir	PADS T			7.7 - Di	scipline Remo	ovals for Stude	ents with Disab	ilities - Count			
		280-Other health impairment (OHI)	0	0	0	0	0	0	0	0	1
		290-Specific learning disability (SLD)	1	1	1	0	0	0	0	0	4
		320-Autism (AUT)	1	1	1	0	0	0	0	0	0
6032783	Washington Elementary	Total	3	1	1	0	0	0	0	0	22
		240-Speech or language impairment (SLI)	0	0	0	0	0	0	0	0	8
		260-Emotional disturbance (ED)	0	0	0	0	0	0	0	0	1
		280-Other health impairment (OHI)	0	0	0	0	0	0	0	0	1
		290-Specific learning disability (SLD)	3	1	1	0	0	0	0	0	9
		320-Autism (AUT)	0	0	0	0	0	0	0	0	3
6107957	William Howard Taft Elementary	Total	15	9	9	0	0	0	0	0	43
		210-Intellectual Disability (ID)	0	0	0	0	0	0	0	0	2
		240-Speech or language impairment (SLI)	1	1	1	0	0	0	0	0	14
		260-Emotional disturbance (ED)	1	1	1	0	0	0	0	0	2
		280-Other health impairment (OHI)	12	6	6	0	0	0	0	0	8
		290-Specific learning disability (SLD)	1	1	1	0	0	0	0	0	14
		320-Autism (AUT)	0	0	0	0	0	0	0	0	3
6099188	Woodcrest Elementary	Total	10	4	4	0	0	0	0	0	10
		240-Speech or language impairment (SLI)	4	1	1	0	0	0	0	0	4

-

		260-Emotional disturbance (ED)	4	1	1	0	0	0	0	0	1
		280-Other health impairment (OHI)	1	1	1	0	0	0	0	0	1
		290-Specific learning disability (SLD)	0	0	0	0	0	0	0	0	2
		320-Autism (AUT)	1	1	1	0	0	0	0	0	2
Grade:	ALL	Ethnicity/Race: ALL		Gender:	ALL		Enrollme	ent Status:	ALL		
Disability Categ	ory Code: ALL			Disciplinary Remova Duration	al ALL		English l	Language Acquisition Stat	us: ALL		